
Pets Bar Graph

Some children were asked about their favourite pet. Complete the bar graph using the information below and then answer the questions about the graph.





5

3

2

1

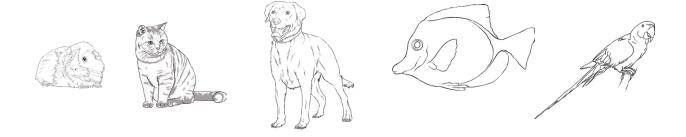


Questions


1. How many children took part in the survey?



2. Which animal is the most popular? Colour the picture of the animal which occurred the most.



3. Which animal is the least popular? Colour the picture of the animal which occurred the least.



Answers

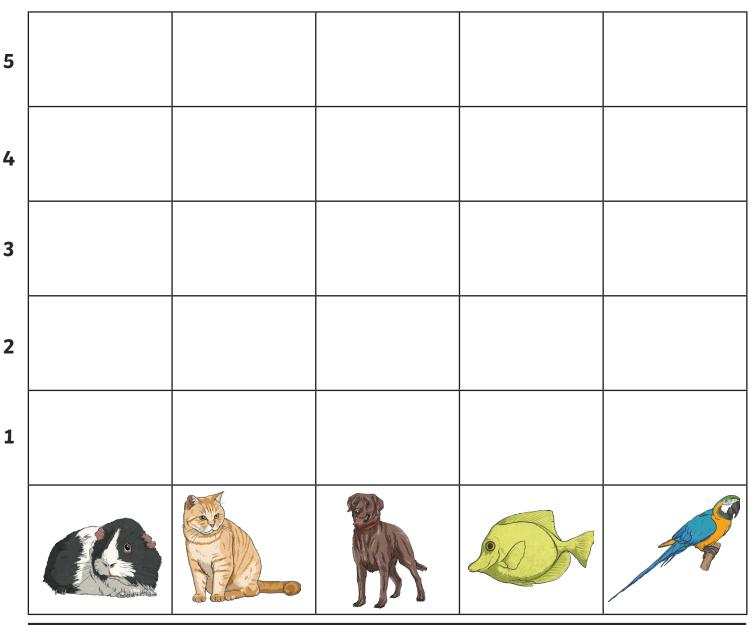
5			
4			
3			
2			
1			

- 1. 15 children
- 2. Cat
- 3. Fish

Pets Bar Graph

Some children were asked about their favourite pet. Complete the bar graph using the information below and then answer the questions about the graph.

Pet	Tally
Dog	
Cat	Ж
Bird	III
Fish	
Guinea Pig	







Questions

1. Which animal is the most popular? Circle the picture of the animal which occurred the most.



2. Which animal is the least popular? Circle the picture of the animal which occurred the least.



- 3. How many children took part in the survey? _____
- 4. How many children liked birds and cats?
- 5. How many children liked cats more than birds?
- 6. How many children liked dogs more than guinea pigs? _____



Answers

5			
4			
3			
2			
1			
1			

- 1. Cat
- 2. Fish
- 3. 15 Children
- 4. 9
- 5. 2
- 6. 2





Pets Bar Graph

Some children were asked about their favourite pet. Complete the bar graph using the information below and then answer the questions about the graph.

Pet	Tally
Dog	
Cat	Ж
Bird	
Fish	
Guinea Pig	



5

3

2

1



Questions

1. How many children took part in the survey? _____

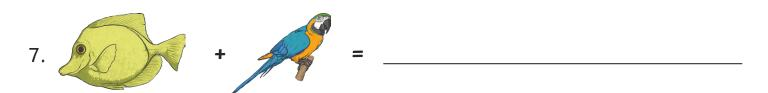
2. Which animal is the most popular? _____

3. Which animal is the least popular?

4. How many children liked cats more than birds? _____

5. How many children liked dogs more than guinea pigs? _____

6. Which animal did only one child like? _____





Higher Ability

5			
4			
3			
2			
1			

- 1. 15
- 2. Cat
- 3. Fish
- 4. 2
- 5. 2
- 6. Fish
- 7. 1 + 3 = 4
- 8.5 + 4 = 9



